

2Q 2019 Investor Conference

August 14, 2019

Deputy Spokesman: Joseph Chuang

Tel: 886-3-5786005 ext.3120 E-mail: joseph@sunplus.com

Sunplus Affiliates

	Profession	Shareholding	Stock code
9	Sunplus Technology Co., Ltd. (592m shares)	100%	TWSE#2401
SUNPLUS	Automotive IC & IP Design		
*	Generalplus Technology Co., Ltd. (109m shares)		
Generalplus	Speech/Music, LCD, Digital Video & Image SoC Turnkey Solutions, Micro-Controllers	48%	TWSE#4952
SunplusiT	Sunplus Innovation Technology Inc. (51m shares)	69%	
- Compression	Web Cam & HID Control IC		
SUNEXT	Sunext Technology Co., Ltd. (64m shares)	92%	
SUNEXI	ODD & Motor Drive IC	32 /0	
	Jumplux Technology Inc. (24m shares)	97%	
	Automotive MCU & USB Storage ASIC	91 /0	

^{*} Based on 2019/6/30 Consolidated-holding by Sunplus

Sunplus Group



Sunext Technology

Intelligent Driving & Ultra High-Definition









SUNPLUS

DVD/Automotive/Audio IC & IP



SunplusiT

Sunplus Innovation Technology UVC & HID Application







Generalplus Technology

Consumer IC/ Wireless charger






Jumplux Technology Automotive MCU & USB Media Controller



Sunplus Product Portfolios







Sunplus Research & Technologies

- Dolby, DTS, Hi-Res
- Surround sound
- EQ, Virtual Bass, SRC, AEC, NR,...

 - **Audio**

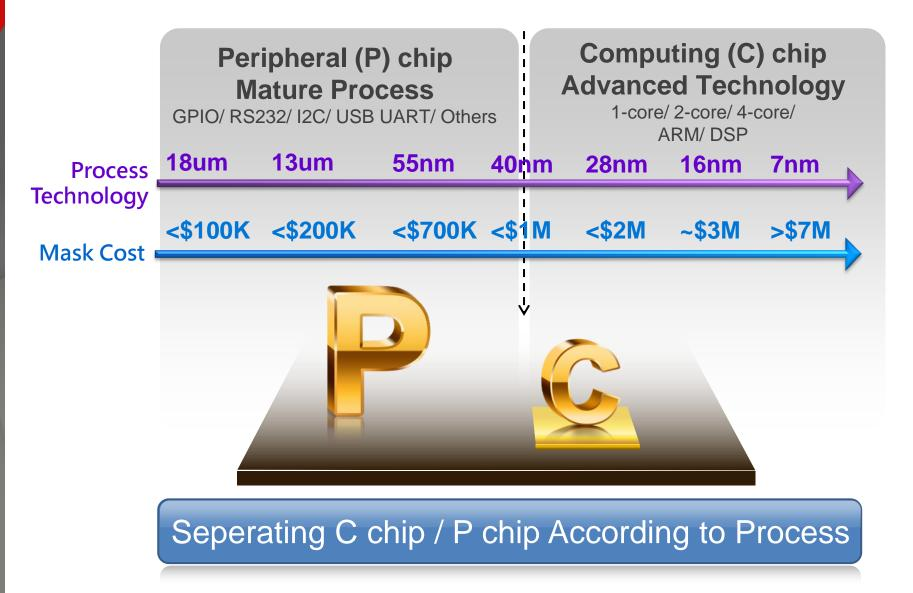
- 2D/3D AVM
- De-interface, 3D comb filter, SNR
- DeHaze

Image/ Video

- · CarPlay 🗯
- Android Auto Google
- CarLife _{Bai}協_{百度}
- WebLink Abalta

Phone Link

Plus1 Concept



C+P = Plus1 Solutions

PISS





C+P = Plus1 Solutions

Plas





C+P = Plus1 Solutions

PISS






Very Wide Ranges of Applications



Intelligent Terminal



Industrial 4.0, Made in China 2025



Smart Payment



IP Solutions

-Experience Optimized IP Solutions for SoC Design

IC Design & IP Design Service




Media I/F (Audio/Video)

MIPI RX IP · HDMI Tx IP · LVDS IP · AUDIO ADC AUDIO DAC · VIDEO DAC...



Data/Com I/F (Networking/Datacom)

10/100 ETHERNET PHY USB 2.0 USB 3.0 DDR 3/2 PHY SerDes...

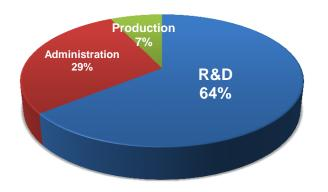


SoC Companion

SAR ADC · Pipeline ADC · PLL · SPREAD SPECTRUM PLL...

Human Resources

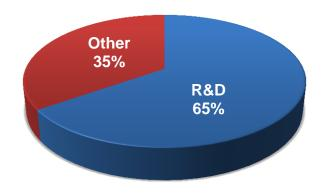
Global Employees



Global Employees/ R&D 1,084 / 699

40% Master above

Sunplus HR



Sunplus HR/ R&D 302 / 197

61% Master above

* Data by 2019/6/30

Q2 Consolidated Results

(NT\$ million)	million)2019Q2		2019	Q1	2018	8Q2 QoQ		YoY
Net Sales	1,532	100%	1,180	100%	1,799	100%	30%	(15%)
COGS	886	58%	675	57%	1,103	61%	31%	(20%)
Gross Margin	646	42%	505	43%	695	39%	28%	(7%)
R&D Expenses	379	25%	357	30%	467	26%	6%	(19%)
SG&A Expenses	195	13%	191	16%	205	11%	2%	(5%)
Operating Net Profit (Loss)	72	5%	(44)	(4%)	23	1%	(266%)	211%
Non-Op. Gain (Loss)	17	1%	80	7%	36	2%	(79%)	(53%)
Net Income (Loss)	71	5%	28	2%	35	2%	151%	102%
Other Comprehensive Income	(34)	(2%)	69	6%	(43)	(2%)	(148%)	(22%)
Total Comprehensive Income	38	2%	98	8%	(8)	(0%)	(62%)	(585%)
Net Profit Attributable To								
Shareholders of the parent	6	0%	7	1%	(25)	(1%)	(12%)	(125%)
Non-controlling interests	65	4%	21	2%	60	3%	205%	9%
EPS (NT\$)	0.01		0.01		(0.04)			

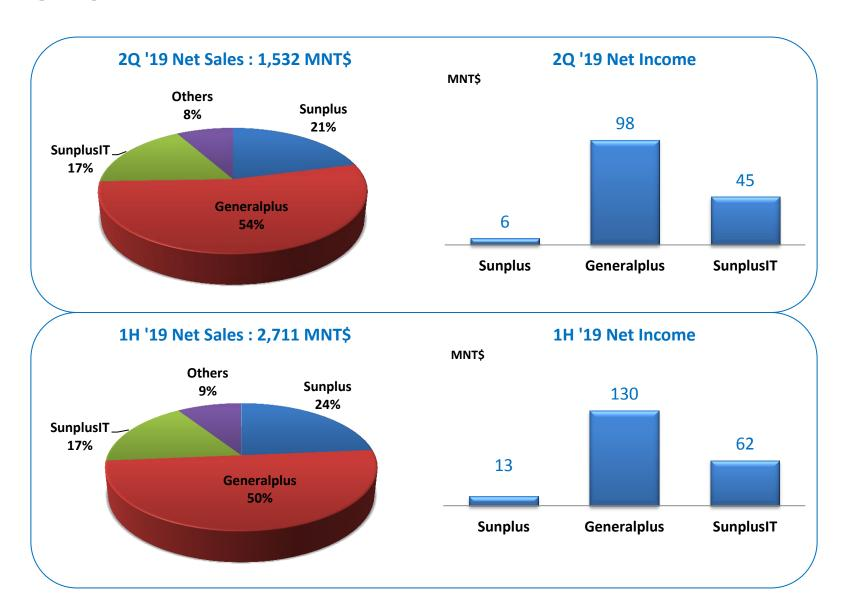
^{**} EPS based on outstanding 591,994,919 shares on 2019/06/30

1H Consolidated Results

(NT\$ million)	2019 1H		2018 1H		YoY
Net Sales	2,711	100%	3,228	100%	(16%)
COGS	1,561	58%	1,984	61%	(21%)
Gross Margin	1,150	42%	1,245	39%	(8%)
R&D Expenses	736	27%	921	29%	(20%)
SG&A Expenses	385	14%	424	13%	(9%)
Operating Net Profit (Loss)	29	1%	(100)	(3%)	(128%)
Non-Op. Gain (Loss)	96	4%	182	6%	(47%)
Net Income (Loss)	99	4%	51	2%	95%
Other Comprehensive Income	36	1%	(26)	(1%)	(236%)
Total Comprehensive Income	135	5%	25	1%	449%
Net Profit Attributable To					
Shareholders of the parent	13	0%	(14)	(0%)	(197%)
Non-controlling interests	86	3%	65	2%	33%
EPS (NT\$)	0.02		(0.02)		

^{**} EPS based on outstanding 591,994,919 shares on 2019/06/30

2019 Affiliates' Contribution



Q2 Consolidated Balance Sheet

(NT\$ million)	2019Q2	2019Q1	2018Q2	QoQ	YoY
Total Assets	12,306	11,973	13,375	3%	(8%)
Cash and Cash equivalents	2,978	3,095	3,455	(4%)	(14%)
Inventory	792	786	1,097	1%	(28%)
Equity Method Investments	706	722	344	(2%)	105%
Intangible Assets	177	169	222	4%	(21%)
Total Liabilities	2,668	2,004	3,285	33%	(19%)
S-T Bank Loans	241	177	373	36%	(35%)
L-T Bank Loans, Current Portion	187	236	279	(21%)	(33%)
Account Payable	639	484	868	32%	(26%)
L-T Bank Loans, Net of Current Portion	0	0	50		(100%)
Total Shareholder Equity	8,302	8,538	8,515	(3%)	(2%)
ROE%	2.06%	1.14%	1.01%		
Net Asset Value per Share (NT\$)	14.02	14.42	14.38		

Cash Flows

(NT\$ million)	2019Q2	2019Q1	2018Q2	QoQ	YoY
From Operation	152	30	(89)	410.0%	(270.8%)
From Investment	(277)	(16)	(497)	1599.0%	(44.3%)
From Financing	5	(155)	20	(103.4%)	(73.6%)
Net Cash Flow in (out)	(117)	(141)	(560)	(17.0%)	(79.1%)
Cash and Cash equivalents	2,978	3,095	3,455	(3.8%)	(13.8%)

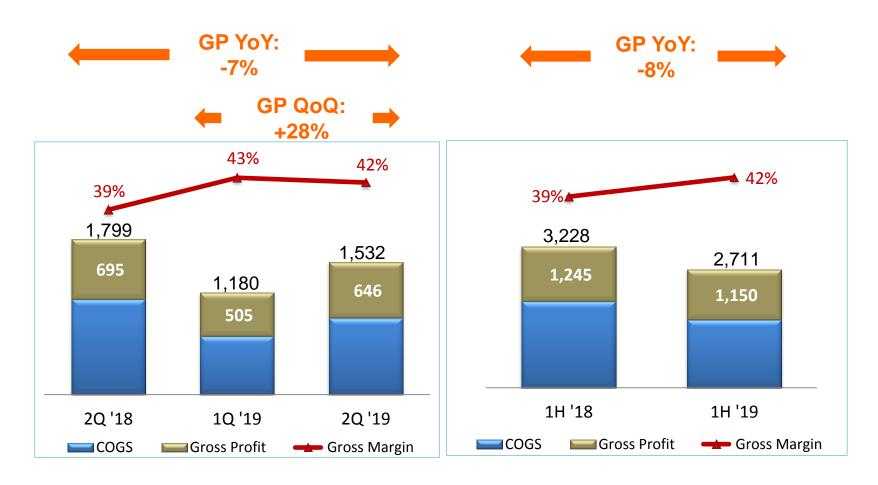
(NT\$ million)	2019 1H	2018 1H	YoY
From Operation	181	(61)	(399.4%)
From Investment	(293)	(511)	(42.7%)
From Financing	(150)	(136)	10.8%
Net Cash Flow in (out)	(258)	(701)	(63.2%)
Cash and Cash equivalents	2,978	3,455	(13.8%)

Non-Operating Gain

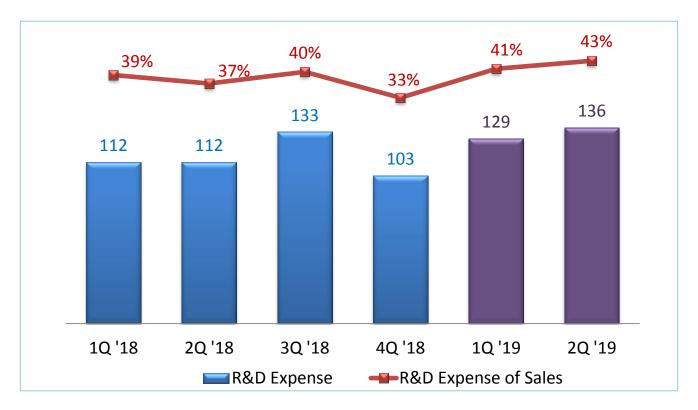
(NT\$ million)	2019Q2	2019Q1	2018Q2	QoQ	YoY
Other Income	27	23	25	14%	6%
Exchange Gain (Loss)	(8)	15	(11)	(149%)	(30%)
Gain on Disposal of Investment	0	61	23	(100%)	(99%)
Investment Gain Recognized under Equity Method	1	(17)	(5)	(104%)	(113%)
Non-Operating Gain	17	80_	36_	(79%)	(53%)

(NT\$ million)	2019 1H	2018 1H	YoY
Other Income	50	48	5%
Exchange Gain (Loss)	8	6	34%
Gain on Disposal of Investment	61	111	(45%)
Investment Gain Recognized under Equity Method	(16)	(4)	293%
Non-Operating Gain	96	182	(47%)

Consolidated Net Sales & Gross Profit



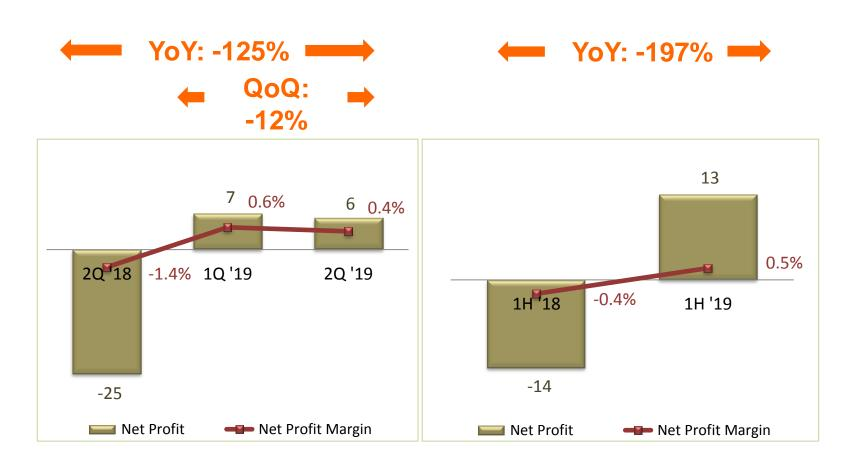
R&D Expenses (Sunplus only)



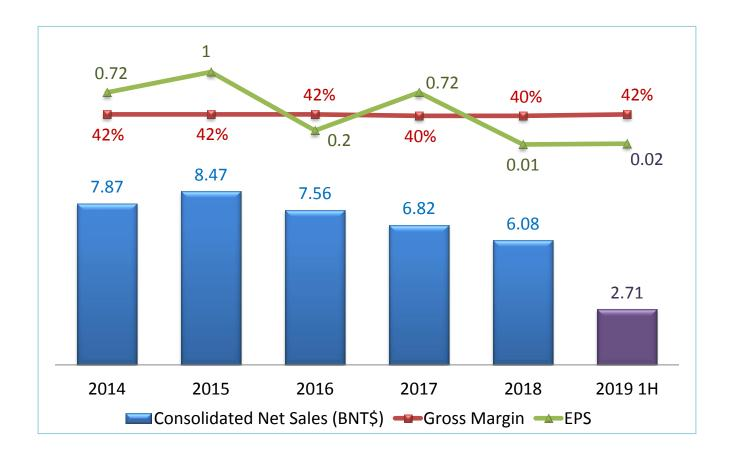
Consolidated Operating Net Profit



Consolidated Net Profit



Financial Statement



SunplusiT

- Smart Imaging and Man-Machine Interaction Enabler

UVC Application

NB Cam Backend ISP
Web Cam
Dashboard Cam
Document Scanner Controller



HID Application

RF
Optical Sensor
Easy Gesture Solution





Sunext IC Solutions

- Driving to Intelligent Automation

Intelligent Driving

3D Printer
Barcode Printer
IP CAM Driver



Ultra High-Definition

4K UHD BD HD BD USB DVD/CD for Automotive



Jumplux

- Automotive MCU for Mobile Device



